General information about company	
Scrip code	504076
NSE Symbol	
MSEI Symbol	
ISIN	INE511D01012
Name of the company	JYOTI LTD
Whether company is SME	No
Class of Security	Equity Shares
Type of report	Quarterly
Quarter Ended / Half year ended/Date of Report (For Prelisting / Allotment)	31-12-2019
Date of allotment / extinguishment (in case Capital Restructuring selected) / Listing Date	
Shareholding pattern filed under	Regulation 31 (1) (b)

	Declaration									
Sr. No.	Particular	Yes/No	Promoter and Promoter Group	Public shareholder	Non Promote Non Public					
1	Whether the Listed Entity has issued any partly paid up shares?	No	No	No	No					
2	Whether the Listed Entity has issued any Convertible Securities ?	No	No	No	No					
3	Whether the Listed Entity has issued any Warrants?	No	No	No	No					
4	Whether the Listed Entity has any shares against which depository receipts are issued?	No	No	No	No					
5	Whether the Listed Entity has any shares in locked-in?	No	No	No	No					
6	Whether any shares held by promoters are pledge or otherwise encumbered?	Yes	Yes							
7	Whether company has equity shares with differential voting rights?	No	No	No	No					
8	Whether the listed entity has any significant beneficial owner?	No								



		Tat	ole I - Sur	nmary	Statement	holding o	of specified sec	urities				
	Category	Nos. Of	No. of fully paid	No. Of Partly paid-up	No. Of shares	Total nos. Sinarcholding as a class of se		Number of class of sec		Rights held (IX)	in each	
Category (I)	of shareholder (II)	shareholders (III)	up equity	equity	underlying Depository	shares held (VII)	shares (calculated as per SCRR,	No of Voti	ng (XIV	7) Rights	Total as a	
			shares held (IV)	shares held (V)	Receipts (VI)	= (IV)+ (V)+ (VI)	1957) (VIII) As a % of (A+B+C2)	Class eg: X	Class eg:y	Total	% of (A+B+C)	
(A)	Promoter & Promoter Group	9	5593468			5593468	24.22	5593468		5593468	24.22	
(B)	Public	11342	17499160			17499160	75.78	17499160		17499160	75.78	
(C)	Non Promoter- Non Public											
(C1)	Shares underlying DRs											
(C2)	Shares held by Employee Trusts											
	Total	11351	23092628			23092628	100	23092628		23092628	100	

		Tabl	e I - Summ	ary Statemen	it holding of speci	ified	securit	ies		
Category (I)	Category of shareholder (II)	No. Of Shares Underlying	No. of Shares	No. Of Shares Underlying Outstanding convertible	Shareholding , as a % assuming full conversion of convertible	Loci	nber of ked in es (XII)	Number of Shares pla or otherw encumber (XIII)	Number of equity share	
		convertible Outstanding convertible Wa	Underlying Outstanding Warrants (Xi)	securities and No. Of Warrants (Xi) (a)	securities (as a percentage of diluted share capital) (XI)= (VII)+(X) As a % of (A+B+C2)	No. (a)	As a % of total Shares held (b)	No. (a)	As a % of total Shares held (b)	held in dematerial form (XIV
(A)	Promoter & Promoter Group				24.22			5446503	97.37	5593468
(B)	Public				75.78					11046592
(C)	Non Promoter- Non Public									
(C1)	Shares underlying DRs									
(C2)	Shares held by Employee Trusts									
	Total				100			5446503	23.59	16640060




	Table II - State	ement show	ving share	eholdi	ng patterr	n of the P	romoter an	d Promo	ter Gr	oup	
			No. of	No. Of Partly	No. Of	Total nos.	Shareholding as a % of total no. of	Number of class of sec		Rights held IX)	in each
Sr.	Category & Name of the	shareholders	fully paid up equity	paid- up	shares underlying Depository	shares held (VII) =	shares (calculated as per	No of Voting (XIV) Rights Total as a %			
	Shareholders (I)		shares held (IV)	equity shares held (V)	Receipts (VI)	(IV)+ (V)+ (VI)	SCRR, 1957) (VIII) As a % of (A+B+C2)	Class eg: X	Class eg:y	Total	of Total Voting rights
А	Table II - Statemen	it showing shar	eholding pat	tern of t	he Promoter a	and Promote	er Group	·			·
(1)	Indian			1		-		1	1		
(a)	Individuals/Hindu undivided Family	6	2120405			2120405	9.18	2120405		2120405	9.18
(d)	Any Other (specify)	3	3473063			3473063	15.04	3473063		3473063	15.04
Sub-Total (A)(1)		9	5593468			5593468	24.22	5593468		5593468	24.22
(2)	Foreign	<u> </u>		1	<u> </u>	I	<u> </u>		1	I	_
Total Shareholding of Promoter and Promoter Group (A)= (A)(1)+(A) (2)		9	5593468			5593468	24.22	5593468		5593468	24.22
В	Table III - Stateme	nt showing sha	reholding pa	ttern of	the Public sha	areholder					
(1)	Institutions	-		T	1	1	1	-	1	1	
(a)	Mutual Funds	1	50			50	0	50		50	0
(f)	Financial Institutions/ Banks	8	306520			306520	1.33	306520		306520	1.33
(g)	Insurance Companies	2	550			550	0	550		550	0
Sub-Total (B)(1)		11	307120			307120	1.33	307120		307120	1.33
(3)	Non-institutions										
(a(i))	Individuals - i.Individual shareholders holding nominal share capital up to Rs. 2 lakhs.	11042	1445127			1445127	6.26	1445127		1445127	6.26
(a(ii))	Individuals - ii. Individual shareholders holding nominal share capital in	7	1166491			1166491	5.05	1166491		1166491	5.05

	excess of Rs. 2 lakhs.									
(e)	Any Other (specify)	282	14580422			14580422	63.14	14580422	14580422	63.14
Sub-Total (B)(3)		11331	17192040			17192040	74.45	17192040	17192040	74.45
Total Public Shareholding (B)=(B)(1)+ (B)(2)+(B) (3)		11342	17499160			17499160	75.78	17499160	17499160	75.78
С	Table IV - Stateme	nt showing sha	reholding pa	ttern of	the Non Prom	oter- Non P	ublic sharehold	er		
Total (A+B+C2)		11351	23092628			23092628	100	23092628	23092628	100
Total (A+B+C)		11351	23092628			23092628	100	23092628	23092628	100

convertible securities (Xi)	No. Of Shares Underlying Outstanding	Shareholding , as a % assuming full conversion of convertible securities (Lock	iber of ked in es (XII)	Number of Shares plo or otherw encumber (XIII)	edged ise	Number of equity share
(1) Indian (a) Indian (a) Indian (d) Indian (d) Indian (d) Indian (d) Indian Sub-Total (A) Indian (1) Foreign Total Foreign Total Institutions Group (A)= Institutions (A)(1)+(A)(2) Institutions B Table III - Statement showing (1) Institutions (a) Institutions (f) Institutions (g) Institutions (a(i)) Institutions (a(ii)) Institutions (b) Instintintion (a	convertible securities and No. Of Warrants (Xi) (a)	as a percentage of diluted share capital) (XI)= (VII)+(X) As a % of (A+B+C2)	No. (a)	As a % of total Shares held (b)	No. (a)	As a % of total Shares held (b)	held in demateriali form (XIV)
(a)Image: constraint of the sector of the sect	shareholding patt	ern of the Promoter and Pro	omote	r Group			
(d) \square \square Sub-Total (A) (1)Foreign(2)ForeignTotal Shareholding of Promoter and Promoter Group (A)= (A)(1)+(A)(2)Image: Complex of a structure of PromoterBTable III - Statement showing (1)BTable III - Statement showing (1)(a)Image: Complex of a structure (1)(a)Image: Complex of a structure (1)(a)Image: Complex of a structure (1)(a)Image: Complex of a structure (1)(b)Image: Complex of a structure (1)(a)Image: Complex of a structure (1) <t< td=""><td></td><td></td><td></td><td></td><td></td><td></td><td></td></t<>							
Sub-Total (A) (1)Foreign(2)ForeignTotal Shareholding of Promoter and Promoter Group (A)= (A)(1)+(A)(2)Image: Complex and Promoter (A)(1)+(A)(2)BTable III - Statement showing(1)Institutions(a)Image: Complex and Promoter (A)(1)+(A)(2)(a)Image: Complex and Promoter (A)(1)+(A)(2)(b)Image: Complex and Promoter (A)(1)+(A)(2)(1)Image: Complex and Promoter (A)(1)+(A)(2)(1)Image: Complex and Promoter (A)(1)+(A)(2)(a)Image: Complex and Promoter (A)(1)+(A)(2)(a)Image: Complex and Promoter (A)(1)+(A)(2)(a)Image: Complex and Promoter (A)(1)+(A)(2)(a)Image: Complex and Promoter (A)(1)+(A)(2)(b)Image: Complex and Promoter (A)(1)+(A)(2)(a)Image: Complex a		9.18			2034610	95.95	2120405
(1)Foreign(2)ForeignTotal Shareholding of Promoter and Promoter Group (A)= (A)(1)+(A)(2)Image: Complex of the second se		15.04			3411893	98.24	3473063
Total Shareholding of Promoter and Promoter Group (A)= (A)(1)+(A)(2)InstitutionsBTable III - Statement showing (1)(1)Institutions(a)Institutions(a)Institutions(g)InstitutionsSub-Total (B) (1)Non-institutions(a(i))Institutions(a(ii))Institutions(a)Institutions(a)Institutions(a)Institutions(b)Institutions(c)Institutions(a)Institutions(a)Institutions(a)Institutions(a)Institutions(a)Institutions(a)Institutions(b)Institutions(a)Institutions(a)Institutions(a)Institutions(a)Institutions(a)Institutions(b)Institutions(a)Institutions(b)Institutions(b)Institutions(b)Institutions(b)Institutions(b)Institutions(c)Institutions(c)Institutions(c)Institutions(c)Institutions(c)Institutions(c)Institutions(c)Institutions(c)Institutions(c)Institutions(c)Institutions(c)Institutions(c)Institutions(c)		24.22			5446503	97.37	5593468
Shareholding of Promoter and Promoter Group (A)= (A)(1)+(A)(2)InstitutionsBTable III - Statement showing (1)(1)Institutions(a)Institutions(a)I(b)I(c)I(c)I(c)I(c)I(aii))I(aiii))I(b)I(c)ISub-Total (B) (3)I(aiii))I(a)I(a)I(a)I(a)I(a)I(b)I(c)I(a)I(b)I(b)I(b)I(c)I(a)I(b)I(b)I(c)I(a)I(b)I(c)I <td< td=""><td></td><td></td><td></td><td></td><td></td><td></td><td></td></td<>							
(1) Institutions (a) Institutions (f) Image: Comparison of the second secon		24.22			5446503	97.37	5593468
(a)	g shareholding pat	tern of the Public sharehold	ler				
(f) (g) (g) (g) Sub-Total (B) (g) (1) (g) (3) Non-institutions (a(i)) (g) (a(ii)) (g) (g) (g) (a(ii)) (g) (a(ii)) (g) (g) (g) (a(ii)) (g) (a(ii)) (g) (a) (g) (a) (g) (a) (g) (a) (g) (a) (g) (a) (g) (b) (g) (a) (g) (a) (g) (a) (g) (a) (g) (b) (g) (b) (g) (a) (g) (b) (g) (g) (g)							
(g)Image: state of the state of		0					0
Sub-Total (B) (1)Non-institutions(3)Non-institutions(a(i))(a(ii))(a(ii))(a(ii))(e)(a(ii))Sub-Total (B) (3)(a(ii))Total Public Shareholding (B)=(B)(1)+(a(ii))		1.33					305560
(1)Non-institutions (3) Non-institutions $(a(i))$ (a(ii)) $(a(ii))$ (a(ii)) (e) (a(ii))Sub-Total (B)(a) (3) (a(ii))Total Public Shareholding (B)=(B)(1)+		0					0
(a(i))(a(ii))(a(ii))(e)Sub-Total (B) (3)Total Public Shareholding (B)=(B)(1)+		1.33					305560
(a(ii))(e)Sub-Total (B) (3)Total Public Shareholding (B)=(B)(1)+							
(e)Sub-Total (B)(3)Total Public Shareholding (B)=(B)(1)+		6.26					1176532
Sub-Total (B) (3)Image: Constraint of the second s		5.05					957991
(3) Total Public Shareholding (B)=(B)(1)+		63.14					8606509
Shareholding (B)=(B)(1)+		74.45					10741032
		75.78					11046592
C Table IV - Statement showing	g shareholding par	ttern of the Non Promoter-1	Non P	ublic sha	areholder		




Total (A+B+C2)		100				16640060
Total (A+B+C)		100		5446503	23.59	16640060


		I	ndividuals/Hindu u	undivided Fam	nily		
Searial No.	1	2	3	4	5	6	7
Name of the Shareholders (I)	RAHUL NANUBHAI AMIN	TEJAL RAHUL AMIN	SHUBHALAKSHMI RAHUL AMIN	NANDITABEN NANUBHAI AMIN	MAYANK NATUBHAI AMIN	CHIRAYU RAMANBHAI AMIN	SAROJINI DINUBHA AMIN
PAN (II)	ACKPA4478N	ACIPA7405K	AIGPA6919C	ABKPA2575M	AALPA9261C	ABMPA5729P	ZZZZZ999
No. of fully paid up equity shares held (IV)	1084100	642113	308397	83125	2080	590	0
No. Of Partly paid-up equity shares held (V)							
No. Of shares underlying Depository Receipts (VI)							
Total nos. shares held (VII) = (IV)+ (V)+ (VI)	1084100	642113	308397	83125	2080	590	0
Shareholding as a % of total no. of shares (calculated as per SCRR, 1957) (VIII) As a % of (A+B+C2)	4.69	2.78	1.34	0.36	0.01	0	0
Number of Vot	ting Rights held i	n each class of s	ecurities (IX)				
Class eg:X	1084100	642113	308397	83125	2080	590	0
Class eg:y							
Total	1084100	642113	308397	83125	2080	590	0
Total as a % of Total Voting rights	4.69	2.78	1.34	0.36	0.01	0	0
No. Of Shares Underlying Outstanding convertible securities (X)							
No. of Shares Underlying Outstanding Warrants (Xi)							
No. Of Shares Underlying Outstanding convertible							




securities and No. Of Warrants (Xi) (a)							
Shareholding , as a % assuming full conversion of convertible securities (as a percentage of diluted share capital) (XI)= (VII)+(Xi)(a) As a % of (A+B+C2)	4.69	2.78	1.34	0.36	0.01	0	0
Number of Loc	cked in shares (X	II)					
No. (a)							
As a % of total Shares held (b)							
Number of Sha	ares pledged or ot	therwise encumb	pered (XIII)				
No. (a)	1084100	642113	308397	0	0	0	0
As a % of total Shares held (b)	100	100	100	0	0	0	0
Number of equity shares held in dematerialized form (XIV)	1084100	642113	308397	83125	2080	590	0
Reason for not	providing PAN						
Reason for not providing PAN							Textual Informati
Shareholder type	Promoter	Promoter	Promoter	Promoter Group	Promoter Group	Promoter Group	Promoter Group




	Individuals/Hindu undivided Family
Searial No.	
Name of the Shareholders (I)	Click here to go back
PAN (II)	Total
No. of fully paid up equity shares held (IV)	2120405
No. Of Partly paid- up equity shares held (V)	
No. Of shares underlying Depository Receipts (VI)	
Total nos. shares held (VII) = (IV)+ (V)+ (VI)	2120405
Shareholding as a % of total no. of shares (calculated as per SCRR, 1957) (VIII) As a % of (A+B+C2)	9.18
Number of Voting	Rights held in each class of securities (IX)
Class eg:X	2120405
Class eg:y	
Total	2120405
Total as a % of Total Voting rights	9.18
No. Of Shares Underlying Outstanding convertible securities (X)	
No. of Shares Underlying Outstanding Warrants (Xi)	
No. Of Shares Underlying Outstanding convertible securities and No. Of Warrants (Xi) (a)	
Shareholding , as a % assuming full conversion of convertible	9.18



securities (as a percentage of diluted share capital) (XI)= (VII)+(Xi)(a) As a % of (A+B+C2)	
Number of Locked	in shares (XII)
No. (a)	
As a % of total Shares held (b)	
Number of Shares	pledged or otherwise encumbered (XIII)
No. (a)	2034610
As a % of total Shares held (b)	95.95
Number of equity shares held in dematerialized form (XIV)	2120405
Reason for not prov	viding PAN
Reason for not providing PAN	
Shareholder type	



Text Block				
Textual Information(1)	We hereby declare that we do not have PAN details of Mrs. Sarojini Dinubhai Amin in our record. Shares of Mrs. Sarojini Dinubhai Amin has been transferred to IEPF authority and her current shareholding has become nill.			




		Any Other (spe	cify)	
Searial No.	1	2	3	
Category	Bodies Corporate	Bodies Corporate	Bodies Corporate	Click here to g back
Name of the Shareholders (I)	INSUTECH INDUSTRIES LIMITED	JSL INDUSTRIES LIMITED	WINNER INNOVATION LEARNING LIMITED	
PAN (II)	AACCI1719F	AAACJ4986F	AACCN8024E	Total
No. of the Shareholders (I)	1	1	1	3
No. of fully paid up equity shares held (IV)	2337654	1074239	61170	3473063
No. Of Partly paid- up equity shares held (V)				
No. Of shares underlying Depository Receipts (VI)				
Total nos. shares held (VII) = (IV)+ (V)+ (VI)	2337654	1074239	61170	3473063
Shareholding as a % of total no. of shares (calculated as per SCRR, 1957) (VIII) As a % of (A+B+C2)		4.65	0.26	15.04
Number of Voting	Rights held in each class of secur	rities (IX)		
Class eg: X	2337654	1074239	61170	3473063
Class eg:y				
Total	2337654	1074239	61170	3473063
Total as a % of Total Voting rights	10.12	4.65	0.26	15.04
No. Of Shares Underlying Outstanding convertible securities (X)				
No. of Shares Underlying Outstanding Warrants (Xi)				
No. Of Shares Underlying Outstanding convertible				




securities and No. Of Warrants (Xi) (a)				
Shareholding , as a % assuming full conversion of convertible securities (as a percentage of diluted share capital) (XI)= (VII)+(X) As a % of (A+B+C2)	10.12	4.65	0.26	15.04
Number of Locked	in shares (XII)			
No. (a)				
As a % of total Shares held (b)				
Number of Shares	pledged or otherwise encumbered	l (XIII)		
No. (a)	2337654	1074239	0	3411893
As a % of total Shares held (b)	100	100	0	98.24
Number of equity shares held in dematerialized form (XIV)	2337654	1074239	61170	3473063
Reason for not prov	viding PAN			
Reason for not providing PAN				
Shareholder type				

	Financial Institutions/	Banks
Searial No.	1	
Name of the Shareholders (I)	BANK OF BARODA	Click here to go back
PAN (II)	AAACB1534F	Total
No. of fully paid up equity shares held (IV)	305530	305530
No. Of Partly paid- up equity shares held (V)		
No. Of shares underlying Depository Receipts (VI)		
Total nos. shares held (VII) = (IV)+ (V)+ (VI)	305530	305530
Shareholding as a % of total no. of shares (calculated as per SCRR, 1957) (VIII) As a % of (A+B+C2)	1.32	1.32
Number of Voting	Rights held in each class of securities (IX)	
Class eg: X	305530	305530
Class eg:y		
Total	305530	305530
Total as a % of Total Voting rights	1.32	1.32
No. Of Shares Underlying Outstanding convertible securities (X)		
No. of Shares Underlying Outstanding Warrants (Xi)		
No. Of Shares Underlying Outstanding convertible securities and No. Of Warrants (Xi) (a)		
Shareholding , as a % assuming full conversion of convertible	1.32	1.32



securities (as a percentage of diluted share capital) (XI)= (VII)+(X) As a % of (A+B+C2)		
Number of Locked	in shares (XII)	
No. (a)		
As a % of total Shares held (b)		
Number of equity shares held in dematerialized form (XIV)	305530	305530
Reason for not prov	viding PAN	
Reason for not providing PAN		




	Any Other (specify)						
Searial No.	1	2	3	4	5	6	7
Category	Trusts	Non- Resident Indian (NRI)	HUF	HUF	IEPF	Bodies Corporate	Bodies Corporate
Category / More than 1 percentage	Category	Category	More than 1 percentage of shareholding	Category	More than 1 percentage of shareholding	More than 1 percentage of shareholding	More than 1 percentage of shareholding
Name of the Shareholders (I)			VIKRAM JAYANTILAL LODHA		INVESTOR EDUCATION AND PROTECTION FUND AUTHORITY MINISTRY OF CORPORATE AFFAIRS	RARE ASSET RECONSTRUCTION LTD	FINQUEST FINANCIAL SOLUTIONS PVT.LTD.
PAN (II)			AAEHV6972L			AAHCR4520J	AAACF81170
No. of the Shareholders (I)	3	71	1	120	1	1	1
No. of fully paid up equity shares held (IV)	21610	17918	1250000	36518	302103	5963636	2177700
No. Of Partly paid- up equity shares held (V)							
No. Of shares underlying Depository Receipts (VI)							
Total nos. shares held (VII) = (IV)+ (V)+ (VI)	21610	17918	1250000	36518	302103	5963636	2177700
Shareholding as a % of total no. of shares (calculated as per SCRR, 1957) (VIII) As a % of (A+B+C2)	0.09	0.08	5.41	0.16	1.31	25.82	9.43
Number of Voting	Rights held	in each cla	ass of securities (I	X)			
Class eg: X	21610	17918	1250000	36518	302103	5963636	2177700
Class eg:y							
Total	21610	17918	1250000	36518	302103	5963636	2177700
Total as a % of Total Voting rights	0.09	0.08	5.41	0.16	1.31	25.82	9.43
No. Of Shares Underlying Outstanding convertible securities (X)							
No. of Shares							

Underlying Outstanding Warrants (Xi)							
No. Of Shares Underlying Outstanding convertible securities and No. Of Warrants (Xi) (a)							
Shareholding , as a % assuming full conversion of convertible securities (as a percentage of diluted share capital) (XI)= (VII)+(X) As a % of (A+B+C2)	0.09	0.08	5.41	0.16	1.31	25.82	9.43
Number of Locked	in shares (XII)					
No. (a)							
As a % of total Shares held (b)							
Number of equity shares held in dematerialized form (XIV)	21610	17790	1250000	36518	302103	0	2177700
Reason for not pro	viding PAN	1					
Reason for not providing PAN					Textual Information(1)		



		Any Other (s	pecify)		
Searial No.	8	9	10	11	
Category	Bodies Corporate	Bodies Corporate	Bodies Corporate	Bodies Corporate	
Category / More than 1 percentage	More than 1 percentage of shareholding	More than 1 percentage of shareholding	More than 1 percentage of shareholding	More than 1 percentage of shareholding	
Name of the Shareholders (I)	ANJANI RESIDENCY PRIVATE LIMITED	FILMQUEST ENTERTAINMENT PRIVATE LIMITED	KHYATI REALTORS PRIVATE LIMITED	ITI HOLDINGS AND INVESTMENT LIMITED	Click he to go ba
PAN (II)	AAJCA1905C	AACCF9727A	AACCK4422B	AABCR6577K	Total
No. of the Shareholders (I)	1	1	1	1	194
No. of fully paid up equity shares held (IV)	2004896	1493000	750000	372536	76046
No. Of Partly paid- up equity shares held (V)					
No. Of shares underlying Depository Receipts (VI)					
Total nos. shares held (VII) = (IV)+ (V)+ (VI)	2004896	1493000	750000	372536	76046
Shareholding as a % of total no. of shares (calculated as per SCRR, 1957) (VIII) As a % of (A+B+C2)		6.47	3.25	1.61	0.33
Number of Voting	Rights held in each class	of securities (IX)		l	
Class eg: X	2004896	1493000	750000	372536	76046
Class eg:y					
Total	2004896	1493000	750000	372536	76046
Total as a % of Total Voting rights	8.68	6.47	3.25	1.61	0.33
No. Of Shares Underlying Outstanding convertible securities (X)					
No. of Shares Underlying Outstanding Warrants (Xi)					
No. Of Shares Underlying					



Outstanding convertible securities and No. Of Warrants (Xi) (a)					
Shareholding , as a % assuming full conversion of convertible securities (as a percentage of diluted share capital) (XI)= (VII)+(X) As a % of (A+B+C2)	8.68	6.47	3.25	1.61	0.33
Number of Locked	in shares (XII)				
No. (a)					
As a % of total Shares held (b)					
Number of equity shares held in dematerialized form (XIV)	2004896	1493000	750000	372536	75918
Reason for not prov	viding PAN				
Reason for not providing PAN					



	Text Block
Textual Information(1)	we do not have PAN in our record.

	Details of Shares which remain unclaimed for Public						
Seari No.	al Number of shareholders	Outstanding shares held in demat or unclaimed suspense account	voting rights which are frozen	Disclosure of notes on shares which remain unclaimed for public shareholders			
1	104	3047	3047				



Sr. No.Details of the SBODetails of the registered ownerDetails of holding/ exercise of right of the SBO in the reporting company, whether direct or indirect*:Date of creation / acquisition of significant beneficial interestNamePAN Passport No. in case of a foreign nationalNationalityNationality (Applicable in case of Any other is selected)NamePAN Passport No. in case of a foreign nationalNationality (Applicable in case of Any other is selected)NamePAN Passport No. in case of a foreign nationalNationality (Applicable in case of Any other is selected)Whether by virtue of:SharesVoting rightsRights on distributable dividend or any other distributionExercise of controlExercise of significant influence